STA-RITE® HS+ Series

Signature 2000° stainless steel 4" submersible pumps



Precision-engineered, high-quality, rugged Signature 2000® Stainless Steel Series Pumps deliver efficient, dependable performance even in rough, aggressive water.

The Signature 2000 HS+ series puts the plus in HS+ with the advanced Pentek® XE Series™ motor. Superior Pentek motor technology supercharges an HS+ pump with extra stages, raising the performance bar without exceeding recommended service factor amps.

APPLICATIONS

Water systems...for residential, industrial, commercial, multiple housing and farm use.

SPECIFICATIONS

Shell: Stainless steel

Diameter: 3-7/8"

Discharge: Stainless steel **Discharge Bearing:** Nylatron®

Intermediate Bearing: (On larger units) polycarbonate, nitrile rubber and

stainless steel
Impellers: Acetal

Diffusers: Polycarbonate

Suction Caps: Polycarbonate with stainless

steel insert

Thrust Pads: Proprietary spec. **Shaft and Coupling:** Stainless steel

Intake: Stainless steel

Intake Screen: Stainless steel
Cable Guard: Stainless steel

Check Valve: Acetal[†]
Agency Listings: CSA

FEATURES

Proven Staging System: Our proven SignaSeal™ staging system incorporates a harder-than-sand ceramic wear surface that when incorporated with our floating impeller design, greatly reduces problems with abrasives, sand lock-up and running dry.

Discharge: Corrosion-resistant 300 grade stainless steel for durability in aggressive water. Large octagon wrench area for ease of installation.

Discharge Bearing: Exclusive self-lubricating Nylatron bearing resists wear from sand.

Intake: Corrosion-resistant 300 grade stainless steel for durability in aggressive water.

Shaft: Positive drive from 7/16" hexagonal heavy-duty 300 grade stainless steel.

Coupling: Stainless steel press fit to pump shaft. Couples to all standard NEMA motors.

Shell: Heavy-walled corrosion-resistant 300 grade stainless steel. Threaded for easy servicing.

Hardware: All screws, washers and nuts are corrosion-resistant 300 grade stainless steel.

Check Valve[†]: Durable internal spring-loaded check valve.

Cable Guard: Corrosion-resistant stainless steel guard protects motor leads. Tapered ends prevent pump from catching on well.

Intake Screen: Corrosion-proof.

Pentek® XE Series™ Motor: 2 and 3 wire NEMA standard all stainless construction

water-filled motors.

ATTENDO MANAGEMENT

HS+ Series SubPAK

Ships complete with HS+ Series pump, XE Series motor and SMC-CR Control Box. Factory assembled and tested.

†Except where noted.





Nylatron® is a registered trademark of Polymer Corp. All other brand or product names are trademarks or registered trademarks of Pentair Ltd.

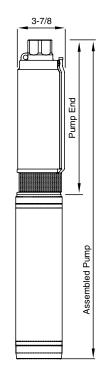


STA-RITE HS+ Series

Signature 2000° stainless steel 4" submersible pumps

ORDERING INFORMATION							
				ASSEMBLED PUMP			
НР	STGS.	PH	VOLTS	CATALOG NUMBER	LENGTH INCHES	WT. LBS.	
5 G	PM/3 \	WIRE					
1/2	15	1	230	S5P4HS+05231	29	26	
3/4	21	1	230	S5P4HS+07231	35-1/4	32	
1	24	1	230	S5P4HS+10231	38-3/4	32	
7 G	PM/3 \	WIRE					
1/2	12	1	230	S7P4HS+05231	27	26	
3/4	15	1	230	S7P4HS+07231	30-3/4	30	
1	19	1	230	S7P4HS+10231	35-1/2	30	
10	GPM/3	WIF	RE				
1/2	9	1	230	S10P4HS05231PLUS	24-3/4	26-1/2	
3/4	12	1	230	S10P4HS07231PLUS	27-3/4	29-1/2	
1	15	1	230	S10P4HS10231PLUS	30-3/4	29-1/2	
15	GPM/3	WIF	RE				
1/2	7	1	230	S15P4HS+05231	24-1/2	27	
3/4	9	1	230	S15P4HS+07231	28	30	
1	11	1	230	S15P4HS+10231	31-1/2	30	
20	GPM/3	WIF	RE				
3/4	7	1	230	S20P4HS+07231	26	29	
1	9	1	230	S20P4HS+10231	29-1/2	29	

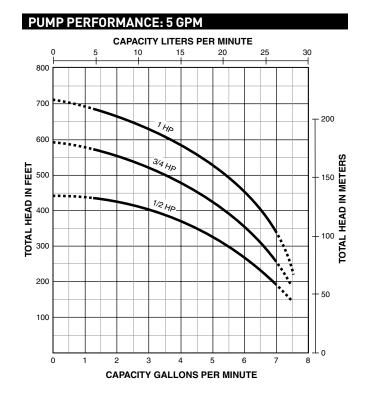
OUTLINE DIMENSIONS

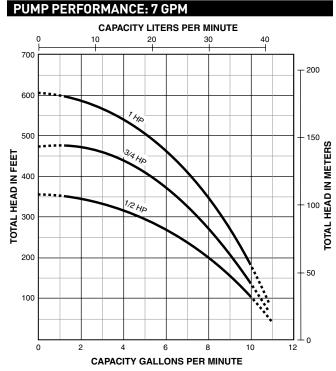


DISCHARGE				
5 GPM	1-1/4" NPT			
7 GPM	1-1/4" NPT			
10 GPM	1-1/4" NPT			
15 GPM	1-1/4" NPT			
20 GPM	1-1/4" NPT			

For dimensions, refer to Ordering Information table.

Dimensions (in inches) are for estimating purposes only.



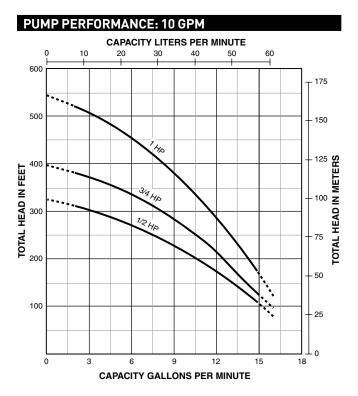


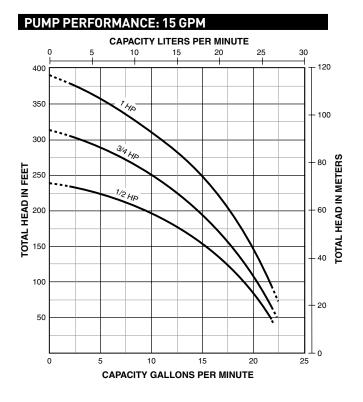
S8127WS

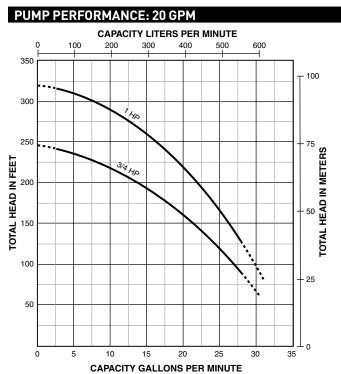
2

STA-RITE® HS+ Series

Signature 2000° stainless steel 4" submersible pumps







S8127WS

3

